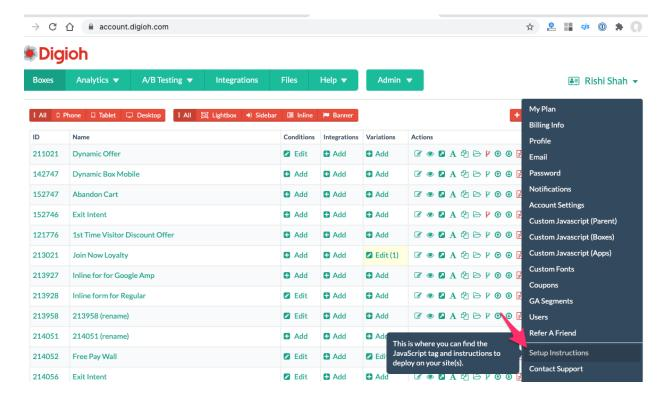


Adding Digioh to your Miva site gives you a full suite of eCommerce conversion tools, including:

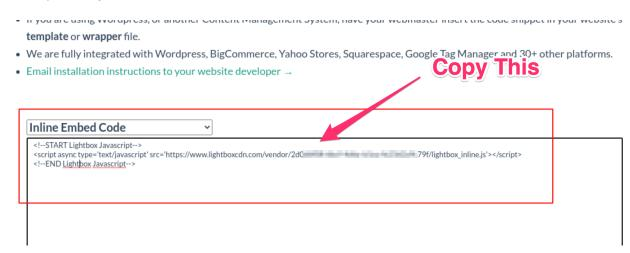
- Pop-Ups to Capture Email
- Abandon Browse/Cart
- Exit-Intent
- Free Shipping Banners
- One-Time-Use Coupons
- Out-of-Stock Notifications

Follow the steps below to add Digioh to Miva.

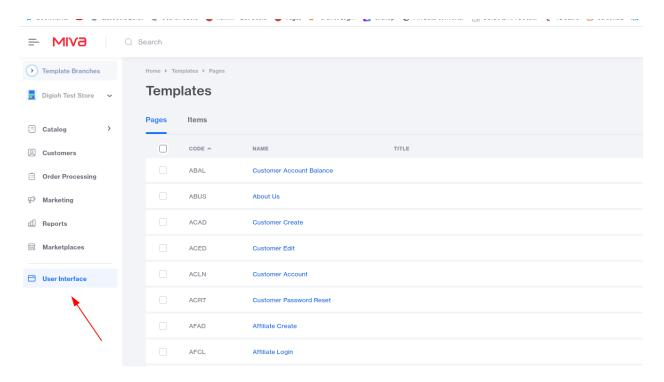
1. If you don't already have one, create your Digioh account. Then, click "Setup Instructions."



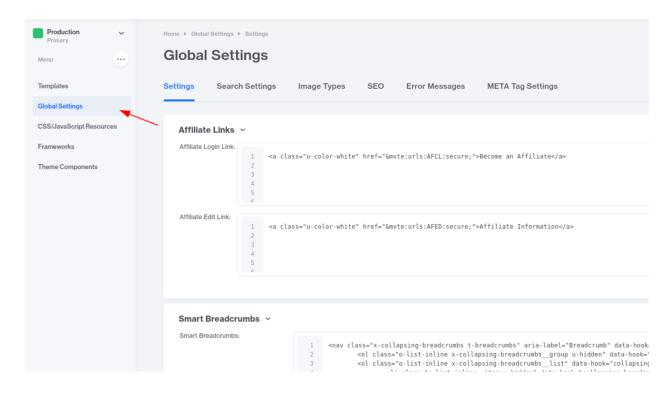
2. Copy the Digioh installation JavaScript.



3. Log into the Miva user interface.



4.Go to Miva Global Settings.



5. Scroll down to the HEAD Tag Content box, then paste in the Digioh JavaScript from Step #2.

